# **Facet**

This versatile modern thin-trim 2-, 4- and 6-inch gimbal with multi-directional adjustable swivel produces a bright glow with minimal glare as a result of its regressed light source. Ideal for general lighting or for areas requiring a directional light to showcase unique elements or to create dramatic wall-wash effects.























Model	Size	Watts	Delivered lumens	LED lumens	CRI	Color °T	Voltage
RGM2-CC	2"	8 W	660 lm	800 lm	90	2700, 3000, 3500, 4000,	120 V
RGM4-CC	4"	12 W	1200 lm	1400 lm	90	5000 K	120 V
RGM6-CC	6"	20 W	1500 lm	1800 lm	90		120 V

# **Specifications**

Every fixture includes a junction box with integrated dimmable driver

Can be daisy chained

Superior LED performance and lifespan

Regressed light source

Minimal heat emission

Aluminum construction

Switch-selectable CCT: 2700K/3000 K/3500 K/4000 K/5000 K

IC certification (suitable for direct contact with insulation)

Air-tight certified as per ASTM E283-04

40° beam angle

30° tilting, 360° rotation

Suitable for wet locations

Refer to website for dimmer compatibility

Ideal operating temperature:

-20° to 40° C

5-year warranty

#### Finish

**BK** Black



WH White

# Accessories

# **RFP-UNI**

Universal rough-in plate

#### RFP-23

Rough-in plate for 2" model

### RFP-46

Rough-in plate for 4" and 6" models

# Order example

# RGM4-CC-BK

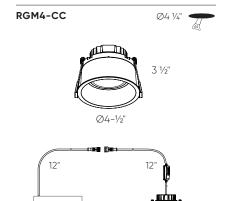
4" gimbal recessed downlight with 1050 Lumens at 3000 K in a black finish

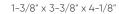
#### Note

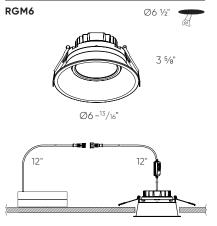
Other Color °T and Finishes available, but may require MOQ's and longer lead times. Please contact your DALS representative for more information.











1-3/8" × 3-3/8" × 5-1/8"