

Components®

Industrial bathroom sink faucet handles K-77974-9

Features

- Two Industrial handles offer separate control of hot and cold water
- For use with Components K-77967, K-77965, K-77968, K-77966, or K-77969 spout (sold separately)
- Coordinates with Components faucets, accessories, and showering components to complete your bathroom
- UltraGlide® valves with dry-stem technology are designed to eliminate common leak paths and provide smooth, effortless control

Material

- Premium metal construction for durability and reliability
- KOHLER finishes resist corrosion and tarnishing

Installation

- For 8" 16" (203 406 mm) centers
- Handles are preassembled on valves to simplify installation

Required Products/Accessories

K-77965 Bathroom sink spout with Tube design, 1.2 gpm $\ensuremath{\text{or}}$

K-77966 Bathroom sink spout with Ribbon design, 1.2 gpm or

K-77967 Bathroom sink spout with Tube design, 1.2 gpm $\ensuremath{\text{or}}$

K-77968 Bathroom sink spout with Ribbon design, 1.2 gpm $\ensuremath{\text{or}}$

K-77969 Bathroom sink spout with Row design, 1.2 gpm

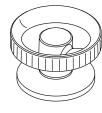
Recommended Products/Accessories

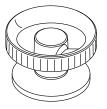
K-23887 Bathroom sink faucet spout with Row design, 1.2 gpm

K-23723 Faucet cleaner

Optional Products/Accessories

1303704





Codes/Standards

ASME A112.18.1/CSA B125.1 NSF/ANSI/CAN 61 NSF/ANSI/CAN 372 All applicable US Federal and State material regulations

KOHLER[®] Faucet Lifetime Limited Warranty

See website for detailed warranty information.

Available Colors/Finishes

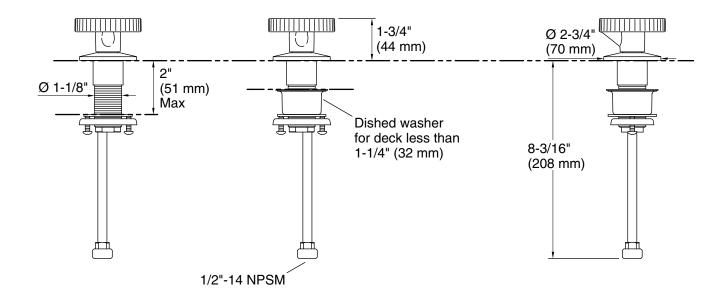
Color tiles intended for reference only.

Color	Code	Description
	CP	Polished Chrome
	BN	Vibrant® Brushed Nickel
	BL	Matte Black
	2MB	Vibrant® Brushed Moderne Brass
	TT	Vibrant Titanium

KOHLER, Faucets

Components®

Industrial bathroom sink faucet handles K-77974-9



Technical Information

All product dimensions are nominal. Drain included: No

Notes

Install this product according to the installation instructions.

