

Pallene®

Above-counter Bathroom Sink K-14016

Features

- Classically inspired embossed pattern on underside.
- No faucet holes; requires wall- or counter-mount faucet.
- 19" diameter

Material

Glass

Installation

Vessel

Required Products/Accessories

K-7107 Decorative Drain

10

K-7108 Decorative Drain

or

K-7129 Drain

Included Components

Additional Components:

Drain gasket kit



ADA

Codes/Standards

CSA B45.11/IAPMO Z401 ADA ICC/ANSI A117.1

KOHLER® One-Year Limited Warranty

See website for detailed warranty information.

Available Colors/Finishes

Color tiles intended for reference only.

Color Code Description

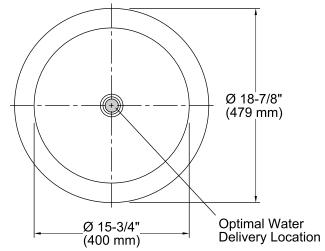
B11 Ice

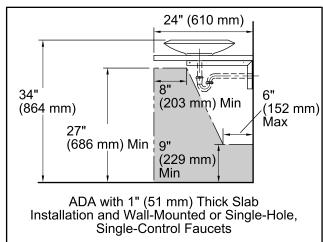


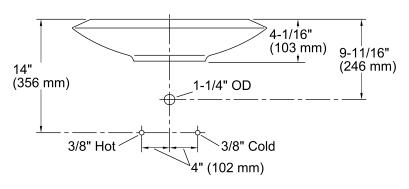


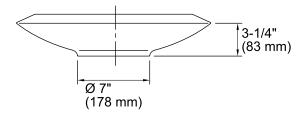
Pallene®

Above-counter Bathroom Sink K-14016









Technical Information

All product dimensions are nominal.

Bowl configuration: Single Installation: Vessel

Bowl area (Only): Diameter: 15-3/4" (400 mm)

Water depth: 3-1/2" (89 mm)

Drain hole: 1-5/8" (41 mm)

Notes

Install this product according to the installation instructions.

Product does not have an overflow.

ADA compliant when installed to the specific

requirements of these regulations.

