

## **GENERAL PRODUCT INFORMATION:**



These fixtures are intended to be installed utilizing NEC compliant junction boxes.

This product is suitable for damp locations.

This product is dimmable with a low-voltage electronic dimmer.

This product can be mounted vertically or horizontally.

**CAUTION:** Do not use chemical cleaning products on LEDs. To clean, wipe gently with a clean, dry cloth.

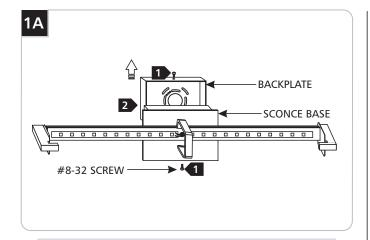


#### **CAUTION - RISK OF FIRE**

This product must be installed in accordance with the applicable installation code by a person familiar with the construction and operation of the product and the hazards involved.

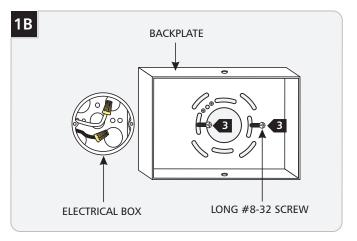
Use minimum 90°c supply conductors.

# Install the Backplate



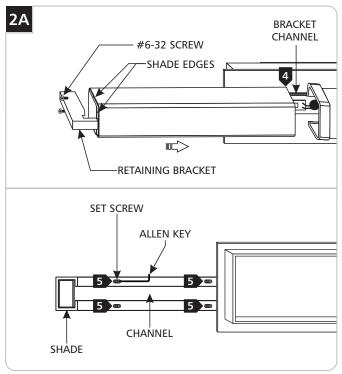
**CAUTION:** When handling the fixture, do not apply pressure to the LEDs. Hold the fixture by the sconce base only.

- 1 Remove the two #8-32 screws on the backplate with a Phillips head screwdriver.
- 2 Remove the backplate from the sconce base.



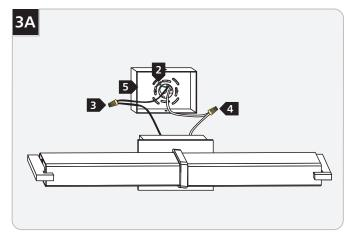
Mount the backplate to the electrical box with two long #8-32 screws.

### **Install the Shades**

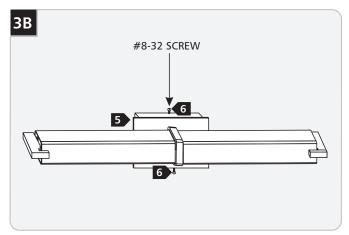


- Remove the two #6-32 screws on side of the retaining bracket.
- 3 Remove the retaining bracket.
- 4 Carefully slide the shade edges into the bracket channels.
- Secure the shades in place by installing the set screws in the back of the fixture using the provided Allen key.
- Replace the retaining bracket and tighten the two #6-32 screws.

#### **Connect the Power**



- 1 Connect the backplate to a suitable ground according to local electrical codes.
- 2 Connect the black driver wire to the hot power line wire with a wire nut.
- Connect the white driver wire to the neutral power line wire with a wire nut.
- 4 Properly place all wires into the backplate.



- Place the sconce base onto the backplate and align the holes.
- 6 Replace and tighten the #8-32 screws.

## **SAVE THESE INSTRUCTIONS!**



7400 Linder Ave, Skokie, IL 60077 847.410.4400

#### www.techlighting.com

© 2018 Tech Lighting, L.L.C. All rights reserved. The "Tech Lighting" graphic is a registered trademark of Tech Lighting, L.L.C. Tech Lighting reserves the right to change specifications for product improvements without notification.

A Generation Brands Company