358lm

10.4W

3000K

>80

34.42lm/W

9W Array*

50000Hrs

120-240V

Plug-In

DIMMABLE (On Head)

TOL1124



Design By

Michele De Lucchi Giancarlo Fassina

Collection =

Design







Colors & Finishes =



Features & Accessories =

CRI (Color Rendering Index)

CCT (Correlated Color Temperature)

Specifications =

Delivered lumens

Light output ratio

Life expectancy

Control type

Input Voltage

Driver

Led type

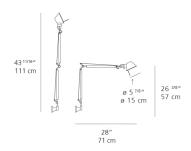
Power consumption

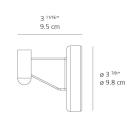
- Fully adjustable, articulated arm structure
- Tiltable and rotatable diffuser (90 degrees in both directions)

Materials =

- Arms and diffuser in aluminum
- Joints and tension control knobs in polished die-cast aluminum
- Tension cables in stainless steel
- S-Bracket in polished die-cast aluminum

Dimensions =





Packaging •

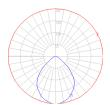
2 Boxes

1 x 10-5/16" x 7-9/16" x 33-3/16" / 3.75 lbs - 26 cm x 19 cm x 84 cm / 1.702 kg

1 x 4-7/16" x 4-7/16" x 4-7/16" / .55 lbs - 11 cm x 11 cm x 11 cm / .25 kg

Light distribution

Direct



Red = Max Cd. Through Vertical plane
Blue = Max Cd. Through Horizontal plane

Luminaire weight

1.73 lbs / .79 kg

Warranty =

5 year limited warranty

