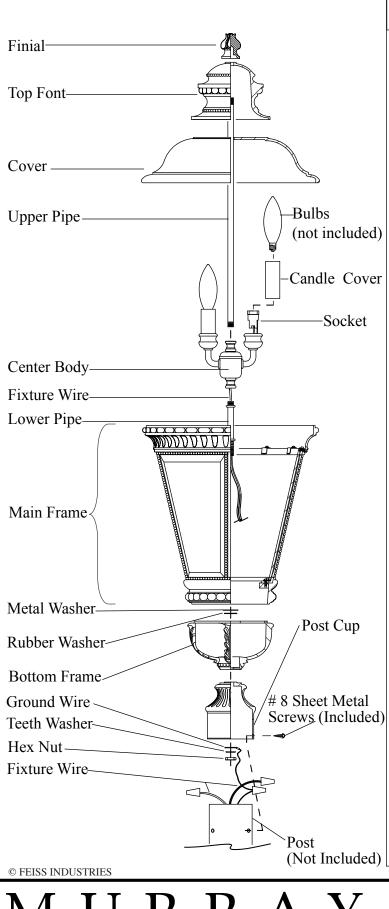
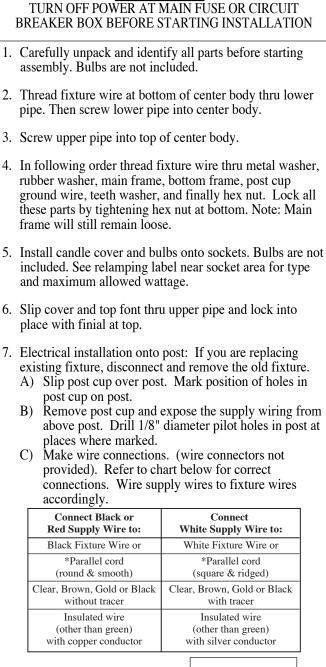
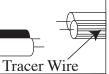
ASSEMBLY INSTRUCTIONS FOR OL1907 & OL1908:





IMPORTANT:

*Note: When parallel wire (SPT 1 & SPT2) is used. One wire is square shaped or ridged and the other wire will be round in shape or smooth. (See Illustration)



02/01

- D) Connect ground wire from supply source to fixture ground wire with connector. Never connect ground wire to black or white power supply wires. Carefully place wires inside post.
- E) Slip post cup onto post. Align holes in post cup with holes in post. Fasten with enclosed sheet metal screws.

MURRAY FEISS