DIMMABLE (On Head) / No Motion Sensor

DEM1025



Design By

Naoto Fukasawa

Collection =

Design







Colors & Finishes



Features & Accessories =

Specifications =

Delivered lumens

Light output ratio

Life expectancy

Control type

Input Voltage

Driver

Led type

Power consumption

CCT (Correlated Color Temperature)

CRI (Color Rendering Index)

- Fully adjustable arms and head
- Tiltable and rotatable diffuser
- Interchangeable plug options accommodate most electrical outlets for global versatility

392lm

9W

2700K

>90

50000Hrs

120-240V

Plug-In

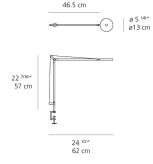
43.56lm/W

8.5W Array*

Materials =

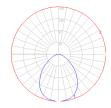
- Head and arms in painted aluminum
- Lower head diffuser in thermoplastic
- Internal tension springs and external tension control cables in aluminum
- Table clamp made in die-cast aluminum with matching painted finish

Dimensions =



Light distribution

Direct



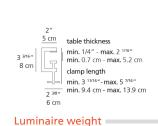
Red = Max Cd. Through Vertical plane Blue = Max Cd. Through Horizontal plane

Packaging =

1 x 42" x 14" x 2-5/8" / 5.51 lbs - 106.5 cm x 35.5 cm x 6.5 cm / 2.5 kg

1 x 5-3/16" x 4-13/16" x 3-5/8" / .44 lbs - 13 cm x 12 cm x 9 cm / .2 kg

2 Boxes



1.54 lbs / .7 kg

Warranty =

5 year limited warranty

