

Tahoe® Drop-in Bathroom Sink K-2895-8

Features

- 8-inch center faucet holes.
- Overflow drain.

Material

KOHLER enameled cast iron.

Installation

Drop-in

Recommended Products/Accessories

K-8998 P-Trap



ADA CSA B651

Codes/Standards
ASME A112.19.1/CSA B45.2
ADA
ICC/ANSI A117.1
CSA B651

Lifetime Limited Warranty for KOHLER® Cast Iron Components

See website for detailed warranty information.

Available Colors/Finishes

Color tiles intended for reference only.

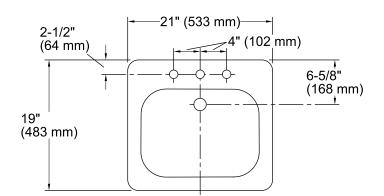
Color	Code	Description
	0	White
	96	Biscuit
	47	Almond
	K4	Cashmere

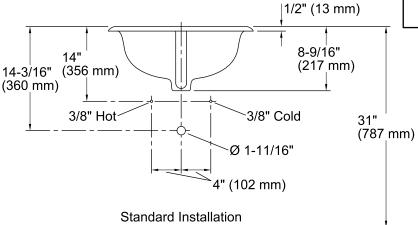


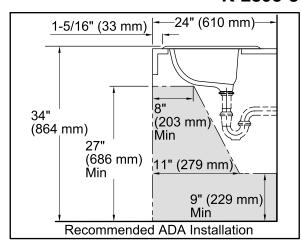


Tahoe®

Drop-in Bathroom Sink **K-2895-8**







Technical Information

All product dimensions are nominal.

Bowl configuration: Single Installation: Drop-in

Bowl area (Only): Length: 16" (406 mm)

Width: 12" (305 mm)

Water depth: 5" (127 mm)

Number of deck holes: 3

Faucet hole spacing: 8" (203 mm)
Faucet hole(s): 1-3/4" (44 mm)
Drain hole: 1-11/16" (43 mm)

Template: 116586-7, required, included

Notes

Install this product according to the installation instructions.

ADA, CSA B651 compliant when installed to the specific requirements of these regulations.

